

Model 350XL

Double Check Valve Assembly

Application

Ideal for use where Lead-Free* valves are required. Designed for installation on potable water lines to protect against both backsiphonage and backpressure of polluted water into the water supply. Assembly shall provide protection where a potential health hazard does not exist.

Standards Compliance (Horizontal & Vertical)

- · ASSE® Listed 1015
- · IAPMO® Listed
- CSA® Certified B64.5
- AWWA Compliant C510
- Approved by the Foundation for Cross Connection Control and Hydraulic Research at the University of Southern California
- UL® Classified (less shut-off valves only)
- · C-UL® Classified (less shut-off valves only)
- Meets the requirements of NSF/ANSI 61*

*(0.25% MAX. WEIGHTED AVERAGE LEAD CONTENT)

Materials

Main valve body Low Lead Cast Bronze,

ASTM B 584 (3/4-1")

Reinforced Nylon Housing

Stainless Steel, 300 Series **Fasteners** Elastomers Silicone (FDA Approved)

Buna Nitrile (FDA Approved)

Internals Delrin

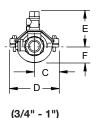
Springs Stainless Steel, 300 series

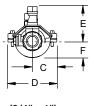
Ball Valves Low Lead Cast Bronze, ASTM B 584

Struts Stainless Steel, 300 Series Handles Stainless Steel, 200 Series

Features

Sizes: 3/4", 1", 1-1/4", 1-1/2", 2" Maximum working water pressure 175 PSI Maximum working water temperature 180°F Hydrostatic test pressure 350 PSI End connections Threaded ANSI B1.20.1





Dimensions & Weights (do not include pkg.)











XL LEAD FREE

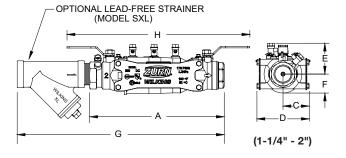
Options

(Suffixes can be combined)

- with full port QT ball valves (standard)
- \Box L - less ball valves, male pipe thread (3/4" - 1" only)
- with Model SXL lead-free bronze "Y" type \square S
- - with integral male 45° flare SAE test fitting

Accessories

- □ Repair kit
- ☐ Thermal expansion tank (Model XT)
- □ QT-SET Quick Test Fitting Set
- ☐ Winterizing Blow out/Flush fitting (RK34-350BOF,
- ☐ RK1-350BOF or RK114-350-375BOF)



| | | DIMENSIONS (approximate) | | | | | | | | | | | | | WEIGHT | | | | | | |
|------------------------|----|--------------------------|-----|--------------------------|-----|--------|----|-------|-----|-------|----|-------|----|--------|--------|---------|-----|------------------------|-----|------------------------|-----|
| MODEL 350XL SIZE | | А | | B LESS BALL VALVES | | С | | D | | E | | F | | G | | н | | LESS BALL VALVES | | WITH BALL VALVES | |
| in. | mm | in. | mm | in. | mm | in. | mm | in. | mm | in. | mm | in. | mm | in. | mm | in. | mm | lbs. | kg | lbs. | kg |
| 3/4 | 20 | 11 | 279 | 6 5/8 | 168 | 1 7/8 | 48 | 3 3/4 | 95 | 3 | 76 | 1 1/4 | 32 | 15 1/8 | 384 | 11 7/16 | 291 | 2.3 | 1.0 | 4.3 | 2.0 |
| 1 | 25 | 12 1/4 | 311 | 7 | 178 | 2 1/16 | 52 | 4 1/8 | 105 | 3 1/4 | 83 | 1 3/4 | 45 | 17 | 431 | 12 5/16 | 313 | 3.0 | 1.4 | 6.0 | 2.7 |
| 1-1/4 | 32 | 14 7/8 | 378 | 14 3/8 | 367 | 3 1/8 | 80 | 6 1/4 | 159 | 3 3/4 | 95 | 2 1/4 | 57 | 20 1/2 | 521 | 18 1/2 | 470 | 17.2 | 7.8 | 19 | 8.6 |
| 1-1/2 | 40 | 15 1/4 | 387 | 14 3/8 | 367 | 3 1/8 | 80 | 6 1/4 | 159 | 3 3/4 | 95 | 2 1/4 | 57 | 22 | 559 | 20 1/4 | 514 | 17 | 7.7 | 20 | 9.1 |
| 2 | 50 | 16 | 406 | 14 3/8 | 367 | 3 1/8 | 80 | 6 1/4 | 159 | 3 3/4 | 95 | 2 1/4 | 57 | 24 | 609 | 20 3/4 | 527 | 18 | 8.2 | 22 | 10 |

Zurn Industries, LLC | Wilkins

1747 Commerce Way, Paso Robles, CA U.S.A. 93446 Ph. 855-663-9876, Fax 805-238-5766

In Canada | Zurn Industries Limited

7900 Goreway Drive, Unit 10, Brampton, Ontario L6T 5W6, 877-892-5216 www.zurn.com

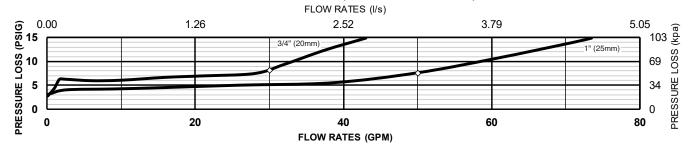
Rev I Date: 01/22

Document No. BF-350XL Patent No. 7,434,593, 7,784,483, & 7,905,250

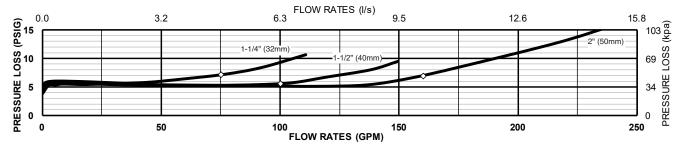
Product No. Model 350XL

Page 1 of 2

MODEL 350XL 3/4" & 1" (STANDARD & METRIC)



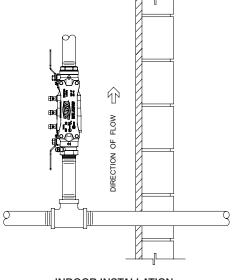
MODEL 350XL 1-1/4", 1-1/2" & 2" (STANDARD & METRIC)

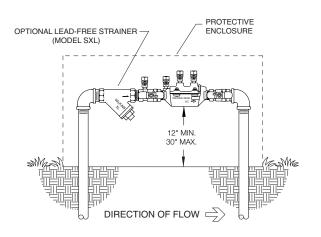


Typical Installation

Local codes shall govern installation requirements. To be installed in accordance with the manufacturers' instructions and the latest edition of the Uniform Plumbing Code. Unless otherwise specified, the assembly shall be mounted at a minimum of 12" (305mm) and a maximum of 30" (762mm) above adequate drains with sufficient side clearance for testing and maintenance. If installed below grade, be certain adequate drainage is provided to prevent the device from being submerged.

| Capacity thru Schedule 40 Pipe | | | | | | | | | | |
|--------------------------------|----------|------------|-----------|-----------|--|--|--|--|--|--|
| Pipe size | 5 ft/sec | 7.5 ft/sec | 10 ft/sec | 15 ft/sec | | | | | | |
| 1/2" | 5 | 7 | 9 | 14 | | | | | | |
| 3/4" | 8 | 12 | 17 | 25 | | | | | | |
| 1" | 13 | 20 | 27 | 40 | | | | | | |
| 1 1/4" | 23 | 35 | 47 | 70 | | | | | | |
| 1 1/2" | 32 | 48 | 63 | 95 | | | | | | |
| 2" | 52 | 78 | 105 | 167 | | | | | | |





INDOOR INSTALLATION

OUTDOOR INSTALLATION

Specifications

The Double Check Valve Backflow Preventer shall be certified to NSF/ANSI 61, shall be ASSE® Listed 1015, rated to 180°F, and supplied with full port ball valves. The main body shall be low lead Bronze for sizes 3/4" & 1", and Nylon for sizes 1-1/4" to 2". The housing shall be reinforced Nylon and the seat disc elastomers shall be silicone (FDA Approved). The first and second checks shall be accessible for maintenance without removing the device from the line. The Double Check Valve Backflow Preventer shall be a ZURN WILKINS Model 350XL.